

THE OWNER PARTY AND ADDRESS OF





A TIMELESS HEIRLOOM TO STAY IN THE FAMILY FOR AGES TO COME.

ESSENTIALS MANTEL SERIES

Napoleon Essentials Mantel packages offer a variety of finishes and sizes to ensure the perfect fit for your needs. From contemporary flare to traditional elegance there are 5 mantel options that break down to 2 for the Cinema[®] 29" firebox, 2 for the Cinema[®] 27" and 1 for the Cinema[®] 24", you can choose the mantel that suits your home, your tastes and your lifestyle. Enhance your room's atmosphere with a variety of inlays, pedestal bases, hidden compartments, decorative doors, hardware, solid hardwood pieces and much, much more.

CANTERBURY	4 - 5
ADELE	6 - 7
FOLEY	8 - 9
BRAXTON	10
BAILEY	11
CINEMA [®] SERIES	12 - 13
DETAILS	14 - 15





FIND YOUR HAPPY (fire)PLACE.

Throughout the ages, people have gathered around fires to share in life's greatest joys.


There's just something about the glow of flickering flames that makes special moments feel even warmer.

A Napoleon fireplace is uniquely designed to brighten the vibe of any room in your house. Napoleon has an incredible range of designer options to fit any vision.

A fire not only raises the warmth and ambiance of a room, it can raise the value of your home. A fireplace offers some of the highest returns of any remodeling project. And that should make you feel good all over.

And so you can keep enjoying that positive glow for years and years and years to come, every Napoleon fireplace is backed by the President's Limited Lifetime Warranty.









Decorative Side Columns



Inlay with Diamond Cut Top



Decorative Hardware



Electronic Media Compartment with Wire Management System



Can be used independently as a NIGHT LIGHT

Canterbury



64"w x 20"d x 34"h

Comes with the Cinema[®] 29" electric firebox NFFP29-1415F

The Canterbury is not only a functional entertainment center but an aesthetically captivating focal point.

Crafted with a luxurious inlay with a diamond cut top, the Canterbury stands out from the crowd. Decorative side columns stand on a beautiful pedestal base, enclosing the Cinema" 29 firebox. Other details like the decorative hardware and glass doors create a classic appearance to appease any taste.



Cinema[®] 29"





Orange

White

Blue

Rotating Colors









56"w x 16"d x 32"h

Comes with the **Cinema[•] 27**" electric firebox NEFP27-0815W

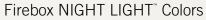
The Adele is all modern flare with contemporary hardware, curved lines and finished in trendy white.

Decorative glass doors and shelves allow books and other possessions to be on display or can be used for electronic components with the built-in glass shelf wire management system. The convenient split compartment system allows for even further organization and no mess! The Adele is sure to stand out with the Cinema[®] 27 firebox encompassed by clean, crisp white.

Blue



Cinema[®] 27"





Orange

White

Rotating Colors

7







Semi Gloss Finish



Smoke Tempered Glass Top



Brushed Aluminum Rectangular Accent Posts



Smoke Tempered Glass Doors



60"w x 18"d x 32"h

Comes with the Cinema[®] 27" electric firebox NEFP27-1015B

The presence of the Foley in sleek black sets an memorable presence in any room, adapting to any room style.

The smoke tempered 10mm glass top, doors and shelves are lavishly contemporary. The simple, clean lines and minimalistic appearance allow the Foley to fuse into and elevate the current room feel. The darkened finish really allows the Cinema[®] 27 firebox to illuminate and demand attention from anywhere in the room.



Cinema[®] 27"

Firebox NIGHT LIGHT Colors





Orange

White

Rotating Colors

Blue



Offering a distinct mantel option, the Braxton has a modest footprint while housing the largest electric firebox in the Cinema family at 29 inches.

Solid hardwood decorative side columns hold a black granite styled surround around the impressive 29" wide Cinema" fireplace. A hidden compartment allows you to hide any possessions within or use it to hold electronic media components with the wire management system found inside.



50"w x 15"d x 40"h

Comes with the Cinema[®] 29" electric firebox NEFP29-1215BW



Pedestal Base



Solid Hardwood Decorative Side Columns



Black Granite Styled Surround



Convenient Hidden Compartment for Media Components



Can be used independently as a NIGHT LIGHT



Cinema[®] 29"

Firebox NIGHT LIGHT[™] Colors



Blue

Rotating Colors



The Bailey may be humble in size for small areas but produces substantial impact of ambience.

The Bailey comes in an Espresso finish for a rich look and feel. The solid hardwood decorative side columns create pleasing lines and frame the Cinema[®] 24 firebox which sits upon a ledge, effortlessly inviting the attention of your guests.




38"w x 13"d x 34"h

Comes with the **Cinema**" **24**" electric firebox NEFP24-0115E



Solid Hardwood Decorative Side Columns



Pedestal Base



Firebox Ledge







Hidden Compartment

Cinema" 24"

IT'S NOT JUST FURNITURE, IT'S A THOUGHT OUT PIECE OF YOUR HOME.

All of Napoleon's mantel packages are made of solid wood veneer and not many companies can make that claim. Our mantels are furniture grade quality and are built to last. Every detail is planned and precisely placed to construct a mantel that warrants attention. So when you plan and select a precise mantel for your room, you will always be relieved you brought home a Napoleon.





CINEMA[™] ELECTRIC

With the flick of a switch or a push of a button, the ease and comfort of an electric fireplace is second to none. A mesmerizing focal point for any room.

Napoleon's new Cinema[®] Series electric fireplaces are available in three different sizes: 24", 27" and 29" and are perfect for those wanting an aesthetically pleasing focal point in their room without the need for venting. The Cinema Series electric fireplaces feature four different flame and ember bed settings as well as five different NIGHT LIGHT settings so you can create a customized feel to any room. Perfect for a builtin installation or can also be ordered with the Essential mantel package option for a functional and beautiful piece of decor.

400 sq. ft. CINEMA⁻ 24 CINEMA⁻ 27

Heats up to

5,000 BTU's - 1,500 Watts

NIGHT LIGHT





Orange



Rotating Colors



White

27" w x 9 ½" d x 18 ½" h



Blue







24" w x 8 ⁵/₈" d x 17 1/2" h

Napoleon's[®] Realistic Self-adjusting Flame Technology

29" w x 9 ½" d x 20" h

Cinema[®] Features

(Can be plugged in or hardwired 120V)

Realistic molded log set and ember bed slowly die out when turned off for an authentic fireplace experience

() Adjustable flame and ember light control

(E) Temperature control through four heat settings

Timer for up to six hours 2



Convenient remote control

Side brick detail (Cinema[®] 29 only)

> Exclusive NIGHT LIGHT settings (white, blue, orange and rotating) (Cinema[®] 27 & 29 only)



Additional Features

- Easy access manual on/off switch »
- Can be used in a mantel application or as a single built-in unit »
- Self trimming flange will complete the installation with » no additional work or cost
- Realistic brick panels, glowing logs and ember bed »









Realistic Logs and Ember Bed

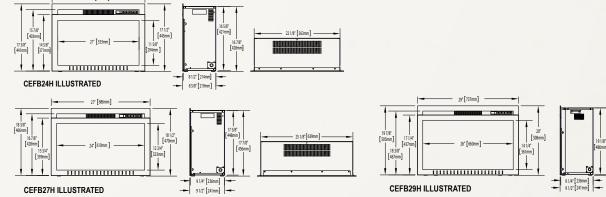
Self Trimming Flange Completes installation

Side Brick Panel Detail

27 1/4" [691mr

- 20 1/8"[510mm]

Remote



Name	Product Code	BTU's (Input)	Watts	Voltage	Amps	Height	Front Width	Depth	Glass Size	
									Height	Width
Cinema [®] 24	NEFB24H-3A	5,000	1,500	120V AC	15	17 1/2"	24"	8 5/8"	11 5/8"	21"
Cinema [®] 27	NEFB27H-3A	5,000	1,500	120V AC	15	18 1/2"	27"	9 1/2"	12 3/4"	24"
Cinema [®] 29	NEFB29H-3A	5,000	1,500	120V AC	15	20"	29"	9 1/2"	14 1/4"	26"

NAPOLEON CELEBRATING OVER 40 YEARS OF HOME COMFORT PRODUCTS





24 Napoleon Road, Barrie, Ontario, Canada L4M 0G8 103 Miller Drive, Crittenden, Kentucky, USA 41030 7200 Trans Canada Highway, Montreal, Quebec, Canada H4T 1A3

Tell: 705-721-1212 Fax: 705-722-6031 napoleonfireplaces.com





Consult your owner's manual for complete installation instructions, accurate framing dimensions and proper clearances to combustible material. Check all local and national building codes. All specifications are subject to change without prior notice due to on-going product improvements. Products may not be exactly as shown. Napoleon' is a registered trademark of Wolf Steel Ltd. © Wolf Steel inc.

CODE: ADBREME Printed in Canada 11/2015