H Series multi sided





Add a new dimension of beauty to your home

Enjoy the expanded sense of space and the comfort of a unique modern fireplace. With hundreds of traditional and contemporary options to fit your style, the Montigo H Series is truly the most versatile suite in the industry

Versatility

With dozens of possible configurations, the H Series fireplace can become the centerpiece of any space.

Burner Technology

A flame viewing experience unlike any other. Multiple burner and burner media options are available to achieve that perfect ambience.

Our Guarantee

Rest assured our uncompromising quality and long-term reliability is backed by our limited 10-year warranty.







Burner Media Accessories Firestones, Fireglass and Firebeads





Frost HW1112











Tuxedo HW1263





See Through Linear Burner Conversion Kit

Quartz HW1106

Conversion Kit	Order Code
H38ST Linear Burner Conversion Kit NG	RBHL38S17R
H38ST Linear Burner Conversion Kit LP	RBHL38S18R
H42ST Linear Burner Conversion Kit NG	RBHL42S17R
H42ST Linear Burner Conversion Kit LP	RBHL42S18R

 s standard s optional but dard	See-through	Panorama	Peninsula	Corner
Remote	~	✓	✓	/
Fans	~	N/A	N/A	N/A

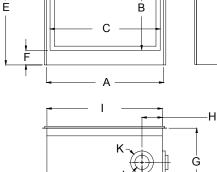


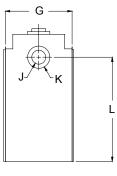
H Series See Through Specifications

Unit Dimensions

Ď

Unit Dimensions												
	Α	В	С	D	Е	F	G	Н	I	J	K	L
H38DF-ST	37¾"	25"	351/4"	61/4"	361/2"	51/4"	24"	71/s"	361/4"	5"	8"	33½"
H42DF-ST	42"	28¾"	39½"	61/4"	401/4"	51/4"	24"	71/8"	40½"	5"	8"	37½"



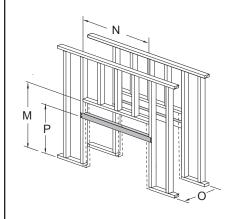


BTU Listing

Unit Code	NG	LP
H38FSD**	34,000	32,000
HL38FSD**	34,000	32,000
H42FSD**	37,000	37,000
HL42FSD**	37,000	37,000

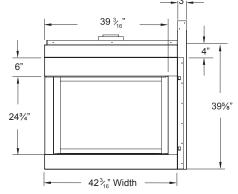
Framing Dimensions

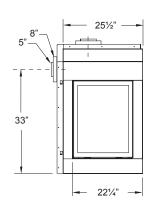
Framing Dimensions					
M N O P					
H(L)38DF-ST	421/2"	41¾"	23¾"	N/A	
H(L)42DF-ST	491/2"	45"	23¾"	461/2"	

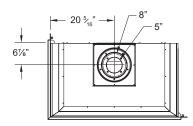


H Series Corner Left / Corner Right Specifications

Unit Dimensions

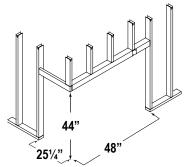






Note: Dimensions shown for Corner Left Unit. Measurements are the same for Corner Right Unit.

Framing Dimensions

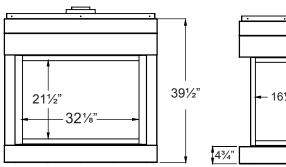


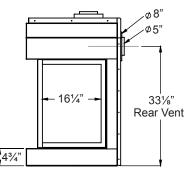
BT		ret	Ind
	_	.131	1119
			_

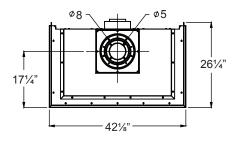
Unit Code	NG	LP
H38C**I-2	34,000	32,000
HL38C**I-2	34,000	32,000

H Series Panorama Specifications

Unit Dimensions



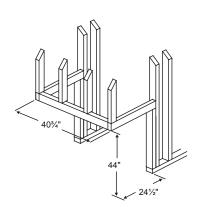




BTU Listing

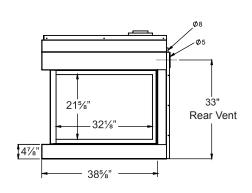
Unit Code	NG	LP
H38PR*I-2	34,000	32,000
HL38PR*I-2	34,000	32,000

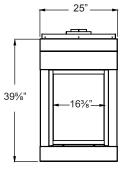
Framing Dimensions

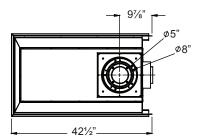


H Series Peninsula Specifications

Unit Dimensions



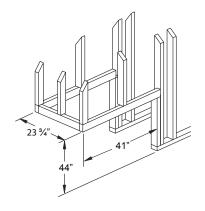




BTU Listing

Unit Code	NG	LP
H38PF*I-2	34,000	32,000
HL38PF*I-2	34,000	32,000

Framing Dimensions



H Series multi sided



Consult the owner's manual for complete installation instructions, product dimensions and proper clearances to combustible surfaces prior to installing fireplace. All specifications, framing dimensions, product designs, materials and colors are subject to change without notice. The actual flame pattern and color may vary slightly from the illustrations. Diagrams and illustrations are not to scale. Options & accessories may have associated surcharge.



Some materials used in the manufacturing process of this product can expose you to Benzene which is known in the State of California to cause cancer and birth defects or other reproductive harm. For more information go to www.P65warnings.ca.gov

Available at:











050619